

| editorial

03 What **should** and what **must** be **done**?
| Dr Georg Bach

| clinical study

06 **Flapless implant surgery** and its effect
on **peri-implant soft tissue**
| Dr Kai Höckel *et al.*

18 Consideration of an **uncommon approach**
in the atrophied posterior zone
| Dr Maen Aburas *et al.*

| case study

26 **New concepts** in computer-guided implantology
| Dr Gian Luigi Telera

| user report

34 Second implantation after **implant fracture**
| Dr Michael Hopp *et al.*

38 Use of **tilted implants** in the **treatment** of the edentulous
posterior maxilla
| Prof Gregor-Georg Zafiroopoulos

| education

40 Fascination of **Laser Dentistry**

| meetings

42 **Implantology** in Cologne
| Jürgen Isbaner

44 **20th Annual Congress of the EAO**
| Daniel Zimmermann

49 **International events 2012**

| news

46 **Manufacturer News**

| about the publisher


50 | imprint







Cover image "Complete Digital Workflow" courtesy of Schütz Dental, www.schuetz-dental.com
Artwork by Sarah Fuhrmann, Oemus Media AG.




IMPLA™ Implants - simply safe



	<p>IMPLA™ Dual Surface</p> <ul style="list-style-type: none"> • ideal for compact bone • optimised for gingiva-level insertion
	<p>IMPLA™ Micro Retention</p> <ul style="list-style-type: none"> • optimised for soft bone and sinus elevation • ideal for primary stability
	<p>IMPLA™ Mini Implant</p> <ul style="list-style-type: none"> • ball or conical attachment • minimally invasive • easy to insert
	<p>IMPLA™ Cylindrical</p> <ul style="list-style-type: none"> • no additional thread cutting necessary • integrated platform switching



IMPLA™ 3D
Navigation



IMPLA™ surgery box
The all-round box

For more information visit our homepage
www.schuetz-dental.com
or request our catalog!

